

# Public Health PBRN Monthly Virtual Meeting June 21, 2012

## Use and Impact of the County Health Rankings: Results from the Florida PH-PBRN Study

Florida Public Health Practice-based Research Network June 21, 2012

## Acknowledgements

- Dennis Cookro, MD, MPH
- Meade Grigg
- Winifred Holland
- Rebecca Keyes
- Michael Morris, PhD
- Ben Tidwell, MPH (Project Director)
- Niketa Walawalkar, MD, MPH
- Bonita Sorensen, MD (Co-Principal Investigator)
- Nancy Winterbauer, PhD (Co-Principal Investigator)



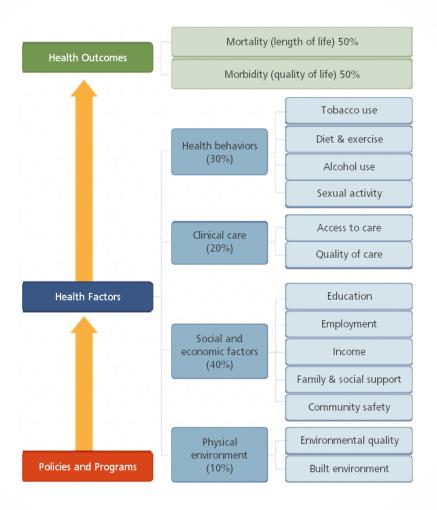
Funding for this research was provided by the Robert Wood Johnson Foundation



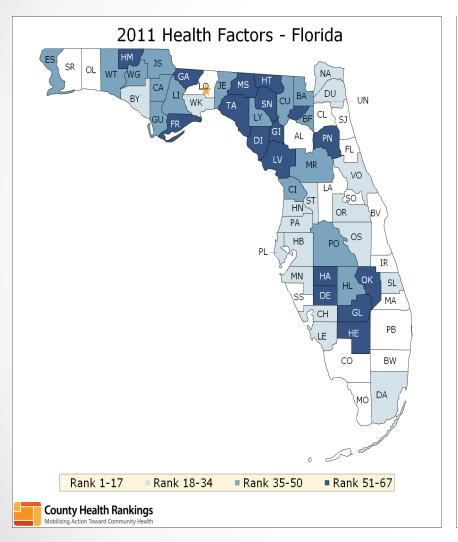
## Study Objectives

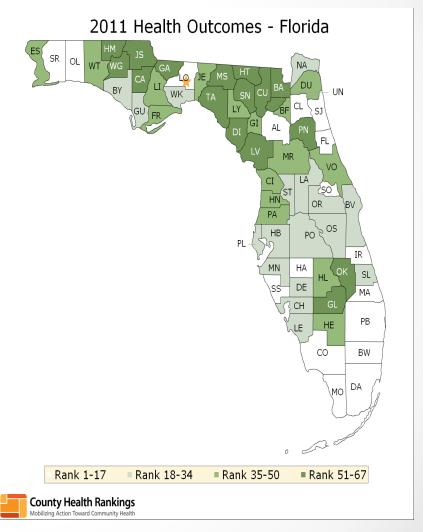
- Describe the ways counties have used the Rankings
- 2. Describe the **impact** of the Rankings in communities
- 3. Describe **contextual factors** influencing use and impact
- 4. Describe change over time

# Background: Rankings

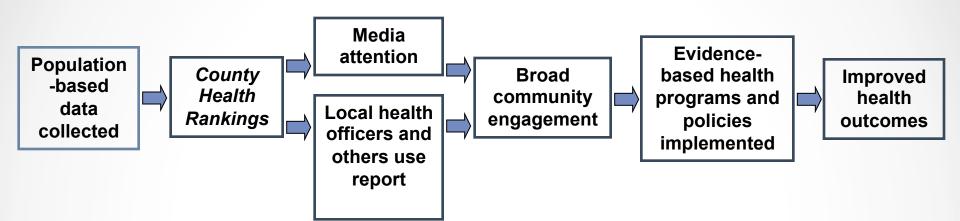


## 2011 Florida Rankings





## CHR Logic Model



#### **Products:**

- CHR model and metrics
- CHR website

#### **Process:**

Stakeholder preparation

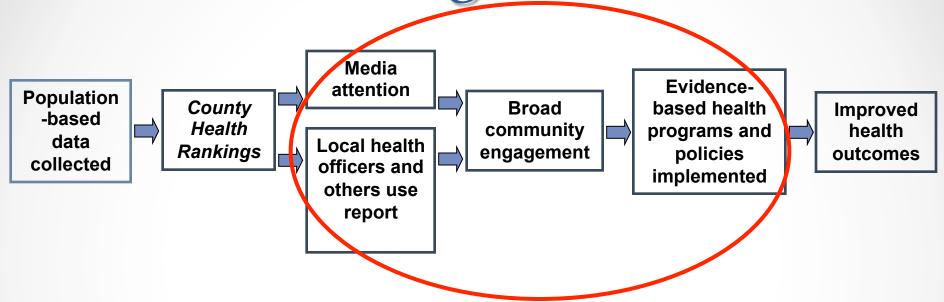
#### **Short-term outcomes:**

- Media attention
- Awareness
- Use of CHR
- Broad community engagement

#### Long-term outcomes:

- Informed decisionmaking
- Implementation of evidence-based programs and policies
- Improved health outcomes

### CHR Logic Model



#### **Products:**

- CHR model and metrics
- CHR website

#### **Process:**

Stakeholder preparation

#### **Short-term outcomes:**

- Media attention
- Awareness
- Use of CHR
- Broad community engagement

#### Long-term outcomes:

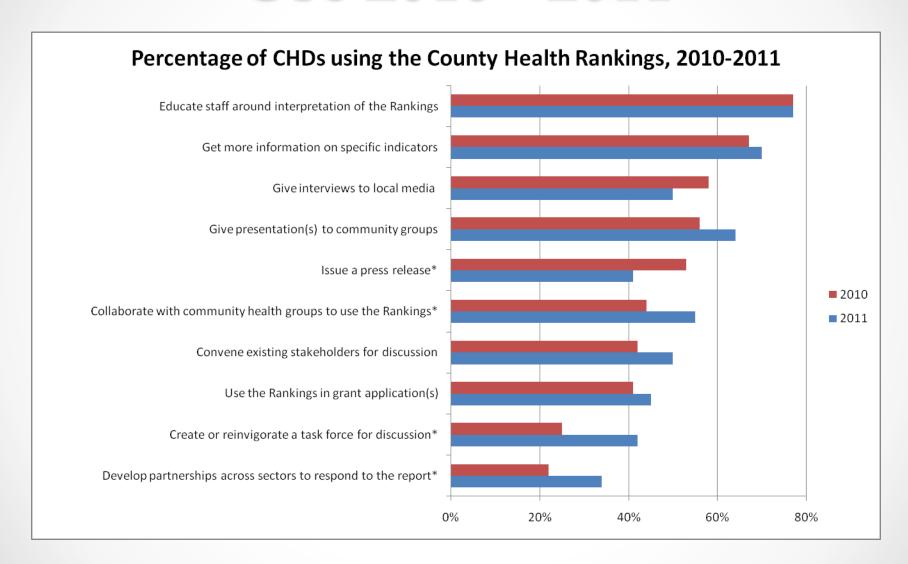
- Informed decisionmaking
- Implementation of evidence-based programs and policies
- Improved health outcomes

#### Methods

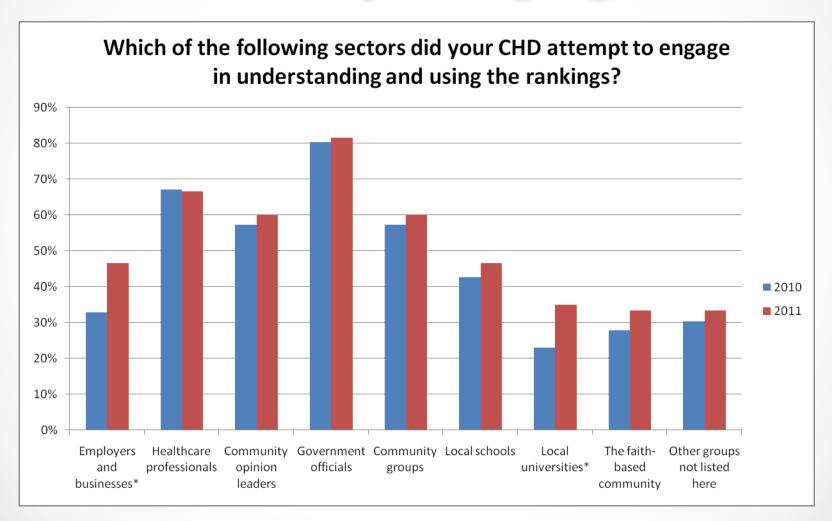
- On-line survey administered to LHD directors in all 67 Florida counties
  - December 2011 January 2012
  - 100% response rate
- 23 close-ended questions; 5 open-ended questions (20, 21, 26, 27, 28)
- Questions derived from existing instruments (UWI evaluation, NACCHO) and developed for survey purposes
  - Survey Advisory Group
  - Cognitive interviewing
- Domains:
  - Use 10 questions
  - Impact 7 questions, Achieved & Perceived
  - Value, Staffing, Knowledge, Community Partners, Outreach, Attention
  - 2010 v 2011

# How have LHDs *used* the Rankings?

#### Use 2010 - 2011



# Community Engagement



<sup>\*</sup>Statistically Significant Change (p<.05)

# Community Health Assessment / Improvement

Has your CHD incorporated results from the RANKINGS into your most recent Community Health Assessment (CHA)?

Yes: 59.4%

No: 14.1

If your CHD has not completed a CHA since the RANKINGS were released, do you intend to incorporate results from the RANKINGS into your next CHA?

Yes: 23.4%

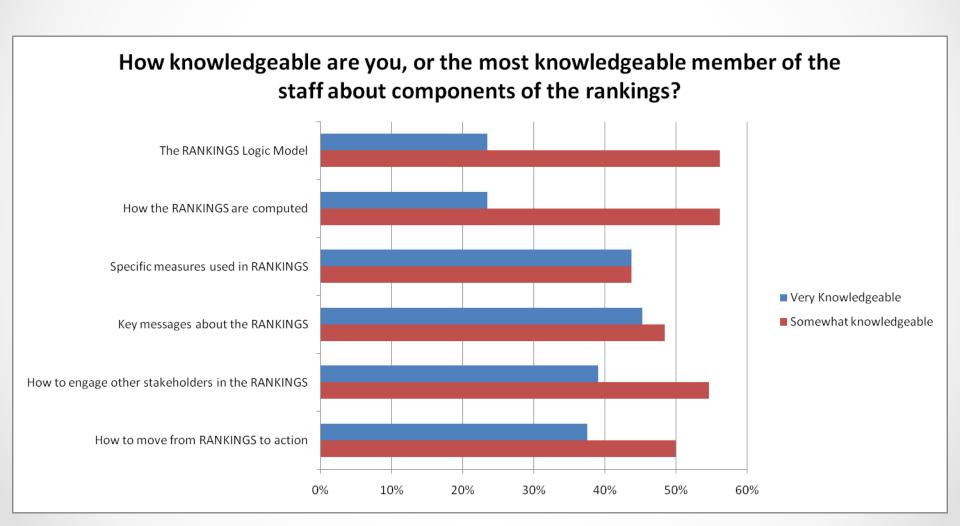
No: 1.6%

#### Additional Uses

- Explain our mission to employees
- Shared our rankings with our internal staff via newsletter and internet
- Op Eds in local newspaper
- Dialogue with legislators
- Discussion points with specific partners
- In the development of a Community Balanced Scorecard
- Budget discussion with county commissioners and other county leaders
- New education and well promotion programs being developed around life style factors
- [Our low ranking] in terms of healthiness was communicated to county government, city governments, and county school board.

# What *influences* the use of the Rankings?

## Knowledge



# Staffing

#### Staff time:

- Understand, interpret, plan response, respond:
  - Substantial: 3.1%
  - Moderate: 45.3%
  - Minimal: 45.3%
  - None: 4.7%
- Staff time, UWI website
  - Moderate: 15.6%
  - Minimal: 73.4%
  - None: 10.9%
- Staff time, FL DOH Rankings assistance:
  - Substantial: 1.6%
  - Moderate: 10.9%
  - Minimal: 71.9%
  - None: 14.1%



#### Value

- 58 LHDs (90%) reported that the Rankings describe county health status "very well" or "somewhat well"
- 47 (73%) "strongly agreed" or "agreed" the Rankings are a valuable resource
- 47 (73%) "strongly agreed" or "agreed" the Rankings improved their ability to garner attention



#### Positive Value

- Ranking
- Communications Tool
  - o Public health system
  - Social determinants of health
- Call to Action
- External/respected source
- Resource, especially for small counties

# Ranking

- "Rankings provide a concise snapshot of county's population health."
- "It showed how low (bad) our county was relative to the rest of the state."

#### Communications Tool

- "Increases awareness of the broad scope of the public health system -- far beyond what the local health department does."
- "Much of what influences how healthy we are and how long we live happens outside the doctor's office. Some factors are improving in our county, while others are clearly warning us of future health problems."

### Call to Action

- "The County Health Rankings are a "call to action" for communities to work together to develop programs and policies that address the multiple influences on health. The rankings let counties see where they are doing well and where they need to improve."
- "Enabled us to focus on zip codes in our county suffering socioeconomic deprivation in order to lead the community in assessing and developing improvements"

## External / Respected Source

- "Conducted by well respected research entities outside the arena of county health departments."
- "It was an independent document not generated within the department – credible."

#### Resource for Small Counties

- Useful for small, rural counties without resources to generate this type of document.
- Attention was called to Public Health even in small, rural communities.

### Negative Value

- Data
  - o Data is old
  - Better, local data available
  - Obscures pockets of need
- Lack capacity to use
- Lack of community interest

#### Data

- "I do not find the Rankings useful. The data are at least one, and often more, years old. I find similar data in Florida CHARTS and use it regularly. It lacks comparison but is more timely and more easily digested by my audiences."
- "From year 2010 to year 2011 some of the indicators changed which made the changes more difficult to explain to the community groups and media. It would be beneficial to use the same indicators from year to year."

# Capacity

- "We are a very small CHD and have experienced significant funding cuts over the past 4 years. We have no capacity to address this issue."
- "State and county budget cuts, depressed economy. These financial factors will inhibit options for changes in environment and available materials to educate and incorporate new healthier options to community."
- "Very small CHD with no ability to use the rankings.
   The funding situation is so dire we can barely deliver core programs."

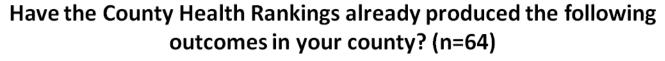
# Lack of Community Interest

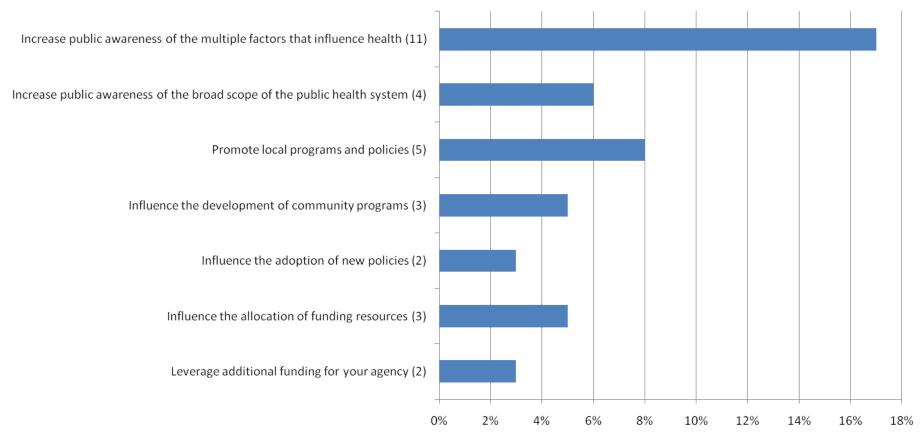
- "There are no barriers to using the rankings. Getting attention and generating action are two different items."
- "We tried very hard to get the Chamber of Commerce and the business community interested..."
- "Largest barrier is lack of community focus on public health issues."
- "Community partners and stakeholders give only a cursory glance to data."

How have the Rankings

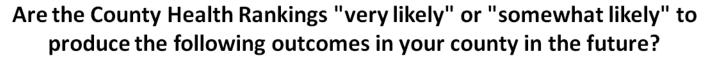
impacted communities and
community health
promotion efforts?

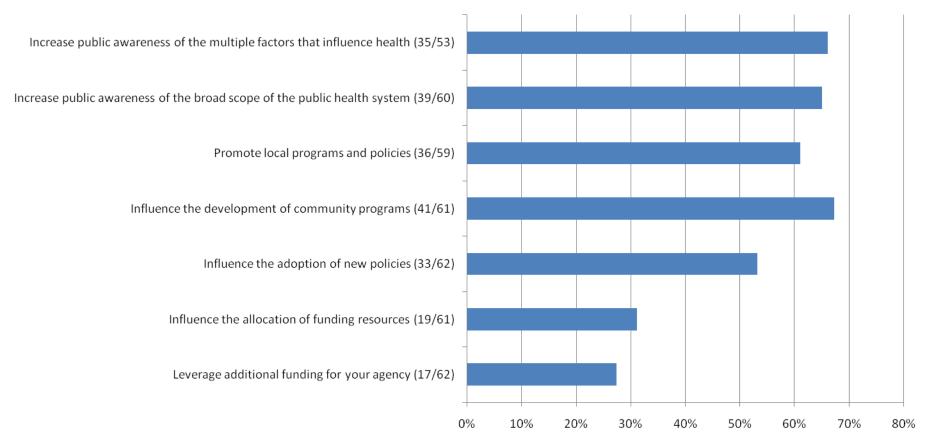
# Already Impacted





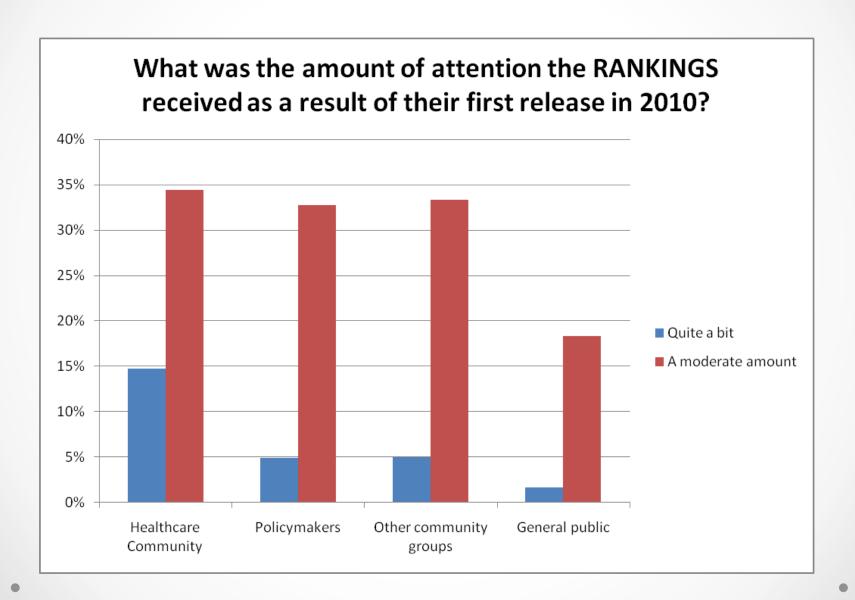
### Likelihood of Impact



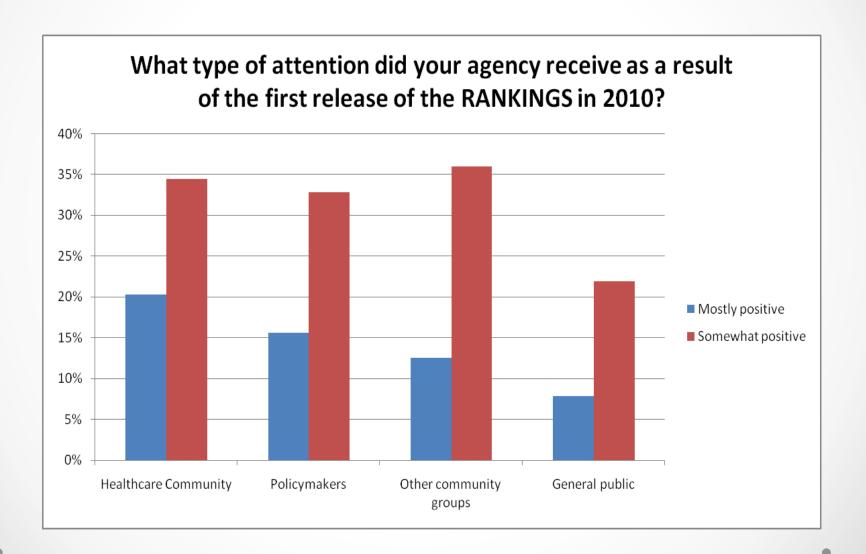


# What *influences* the impact of the Rankings?

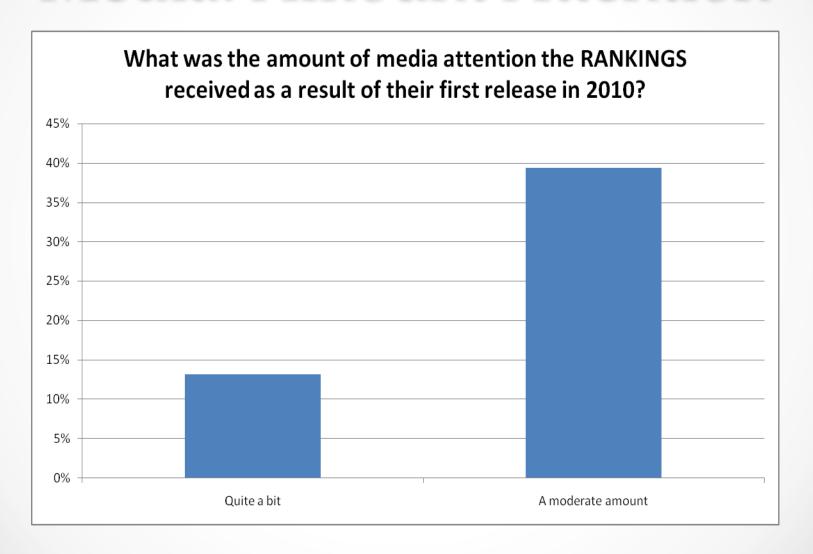
#### **Amount Attention**



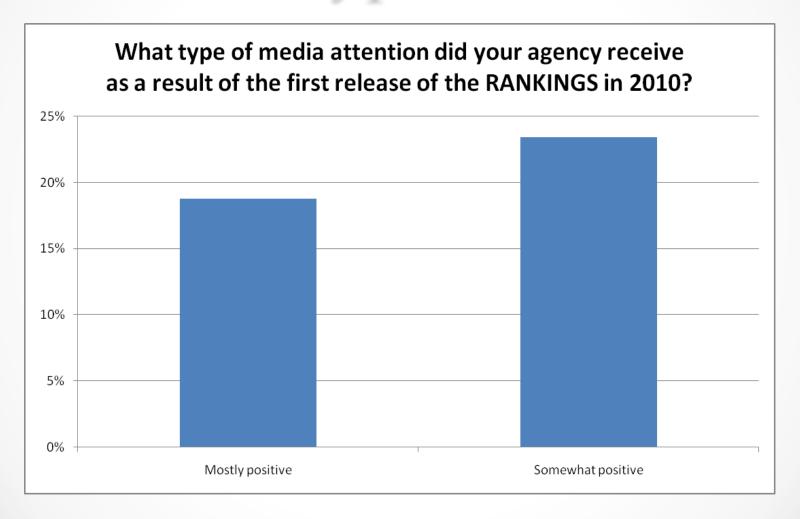
# Type of Attention



#### Media: Amount Attention



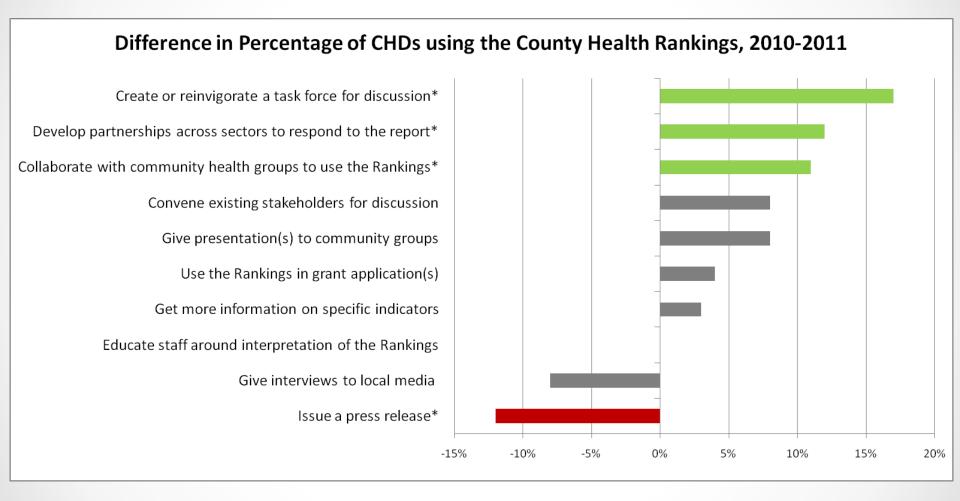
### Media: Type Attention



# What changes have occurred *over time* in the ways LHDs have used the Rankings?

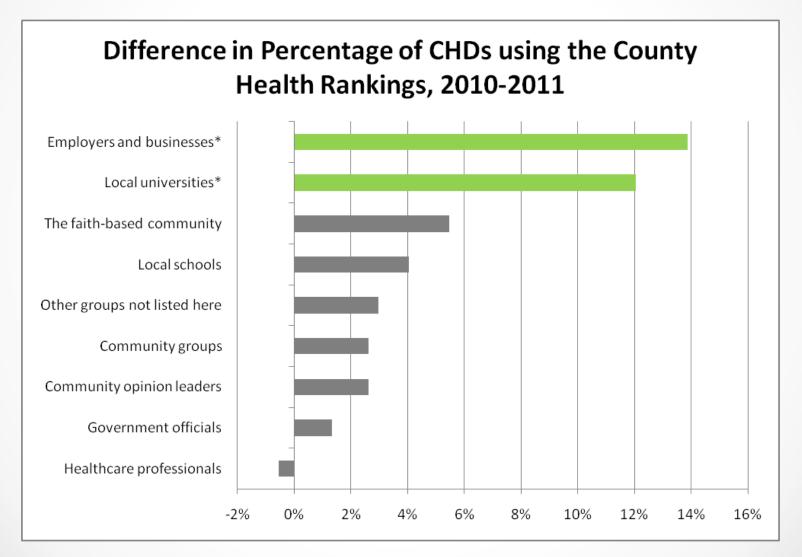
# Use 2010 - 2011 $\triangle$





<sup>\*</sup>Statistically Significant Change (p<.05) (Red and Green Bars)

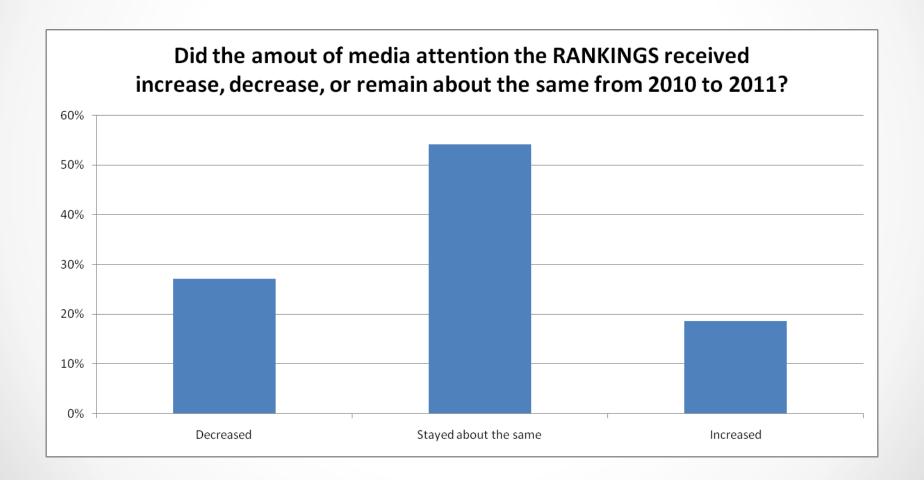
# Engagement: 2010-2011 $\triangle$



<sup>\*</sup>Statistically Significant Change (p<.05)

## Media Attention: 2010-2011 $\triangle$





## Discussion

- Rankings
- Lack of media attention trending decline
- Lack interaction w UW and DOH support
- Capacity

# Implications

- Florida Department of Health
  - o Media
  - Capacity
  - o Data

Robert Wood Johnson

# Thank you!

Bonnie J. Sorensen, MD, MBA
Director, Volusia County Health Department
Florida Department of Health





## **Other Meeting Agenda Items**

#### **Updates**

- NCC Website
- Quick Strikes
- Sharing information and methods to address Health Disparities (Sarah Ramirez-CA)
- RWJF celebrates 40 years of making impact

#### Items for Dissemination

- Special PHSSR issue of *Journal of Public Health Management and Practice* will be released in November.
- Frontiers in PHSSR: <a href="http://uknowledge.uky.edu/frontiersinphssr">http://uknowledge.uky.edu/frontiersinphssr</a>
- The RE-ACT Podcast series is in production and will launch later this summer. Additional interviews will be conducted at AcademyHealth.



## **Other Meeting Agenda Items**

#### Upcoming meetings

- AcademyHealth, June 24-26, Orlando, FL
- NACCHO, July 11-13, Los Angeles, CA
- APHA, October 27-31, San Francisco, CA

#### July events:

- Monthly Virtual Meeting: July 19, presentation by CO PBRN
- Quarterly Skill-Building Webinar, Monday, July 30, 1:00 2:30pm: Preparing Participatory Grant Proposals

#### **PBRN Updates**

- OH PH PBRN Survey "Future of Teaching in Local Public Health"
- Network Contact Rosters



## **Other Meeting Agenda Items**

#### **Grant reporting reminders**

- Send to <u>grantreports@rwjf.org</u>, copy to <u>PublicHealthPBRN@uky.edu</u>
- RWJF guidelines for annual, final narrative reports & bibliography:
  - http://www.rwjf.org/files/publications/RWJF\_GranteeReportingInstructions.pdf\_
- RWJF guidelines for financial reports:
   <a href="http://www.rwjf.org/files/publications/RWJF\_FinancialGuidelinesReporting.pdf">http://www.rwjf.org/files/publications/RWJF\_FinancialGuidelinesReporting.pdf</a>
- RWJF guidelines for electronic submission standards for products and reports
  - www.rwjf.org/files/publications/RWJF\_ElectronicSubmissions.pdf

## **POHIO PH PBRN**



## **Future of Teaching in Local Public Health**

What? This survey from the Research Association for Public Health Improvement (RAPHI) investigates the impact of budget decreases in Local Health Departments (LHDs) on the extent and nature of student learning experiences available in local public health.

Who? LHD Directors, Commissioners and Division Directors

Why You? The Ohio Public Health PBRN is seeking PBRN partners who share an interest in public health education in LHDs. We intend to extend this survey, currently in the field in Ohio, to a national convenience sample through involvement from our fellow PH PBRNs

To Review the Survey: https://www.surveymonkey.com/s/PCQWK9Y

Please contact RAPHI if you would like to be involved Michelle Menegay | mcm54@case.edu | 216.368.2826 www.ohioraphi.org



## **Future of Teaching in Local Public Health**

#### PH PBRN Commitment:

- Collaborate with RAPHI to recruit participation among your state PBRN through marketing the survey link to LHD leaders via email blasts, conference calls, and other network mechanisms
- Provide denominator information to allow estimation of participation rate

#### **Advantages of Participation:**

- RAPHI will make each individual PBRN database available to you
- Opportunities to collaborate on analysis and publication of the data are available

Please contact RAPHI if you would like to be involved Michelle Menegay | mcm54@case.edu | 216.368.2826 www.ohioraphi.org



#### **Greetings Ohio Health Department Leaders,**



The Ohio Research Association for Public Health Improvement (RAPHI) has been described as the research voice for local health departments in Ohio. **Let your voice be heard!** 

RAPHI has created a survey to investigate the impact of the economic downturn and budget decreases in LHDs on the extent and nature of student learning experiences available in local health departments. This survey represents an opportunity for your experience to help shape the training of public health and related health professional students in Ohio, while seeking a better understanding of the competing pressures and priorities you are experiencing.

From high school students to nursing, environmental health, and public health students, many health departments have invested substantial time and energy in teaching. But whether you have been active in teaching or not, please complete this survey so that we have a full understanding of the range of current and desired involvement in public health education in all Ohio health departments.

If you are an Ohio Health Department Director, Commissioner, or Division Director, please consider taking the survey:

https://www.surveymonkey.com/s/PCQWK9Y



#### For more information contact:

Glen Mays glen.mays@uky.edu



111 Washington Avenue • Lexington, KY 40517 859.257.5678

www.publichealthsystems.org