Collaborative Approaches in Chronic Disease Prevention: Factors Affecting

Implementation of Evidence-based Practices in Local Public Health Coalitions

Colorado Public Health PBRN

Sarah Lampe, Lisa VanRaemdonck, Julie Marshall





Colorado School of Public Health





Colorado Department of Public Health and Environment

Research Question

- How does the Local PH system influence adoption and implementation of evidencebased public health practices in chronic disease prevention? More specifically,
 - How do coalitions based in local public health agencies find, select, and use evidence...? And,
 - What is the role of local public health agencies in the coalitions' networks...?

Domains that influence evidence-based decision making



Key characteristics

- Making decisions using <u>best</u> <u>available</u> peer-reviewed evidence
- Using data & information systems systematically
- Applying program planning frameworks
- Engaging the community in assessment & decision making
- Conducting sound evaluation
- Disseminating what is learned to key stakeholders & decision makers
 (Brownson et al ARPH 2009)

Research Design and Methods

- Project Advisory Committee (PAC)
- **Phase 1:** Survey of Chronic Disease Coalitions and their use of evidence-based practice in Colorado (54 LPHAs).
- **Phase 2:** Detailed case study based assessment of prevention strategies and coalition network.
 - Network analysis and key informant interviews

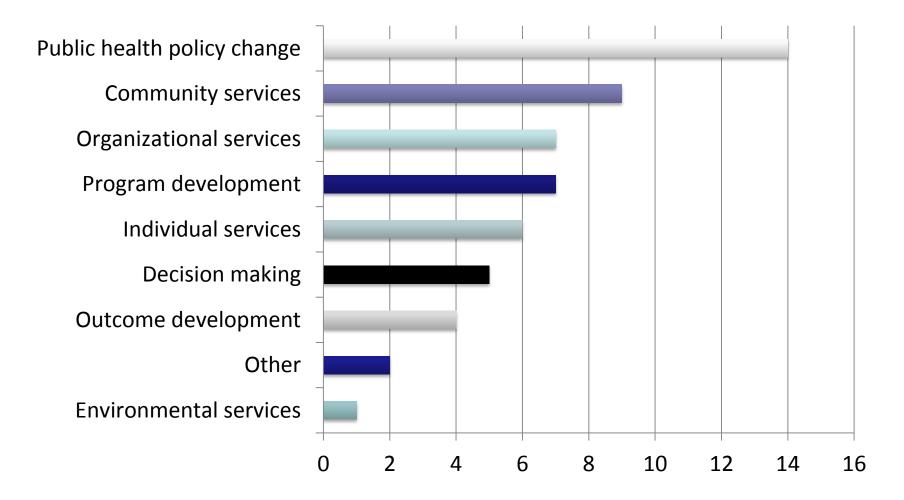
PHASE 1: Collaborations Survey

- Target all chronic disease and related risk factors prevention coalitions with local public health as the lead
 - All LPHA Directors
 - All PAC contacts
 - All CDPHE coalition contacts
- Internet survey
 - Coalition vision/mission, membership, staffing, oversight, funding, communication, planning, activities and upload of workplan, budget, and dissemination materials
 - Use of evidence-based practice

Coalition Survey Results

- General Coalition "Demographics"
 - 20 coalitions completed survey
 - 3 removed did not fit definition
 - N=17
 - 86% exist as a requirement of funding
 - 65% have dedicated staff (0.8 FTE)
 - Average duration = 5.9 years
 - Average active organizations = 9-10

Coalition Purpose



PHASE 2: Network Analysis, Documents &

Interviews: In-depth study of 8 coalitions

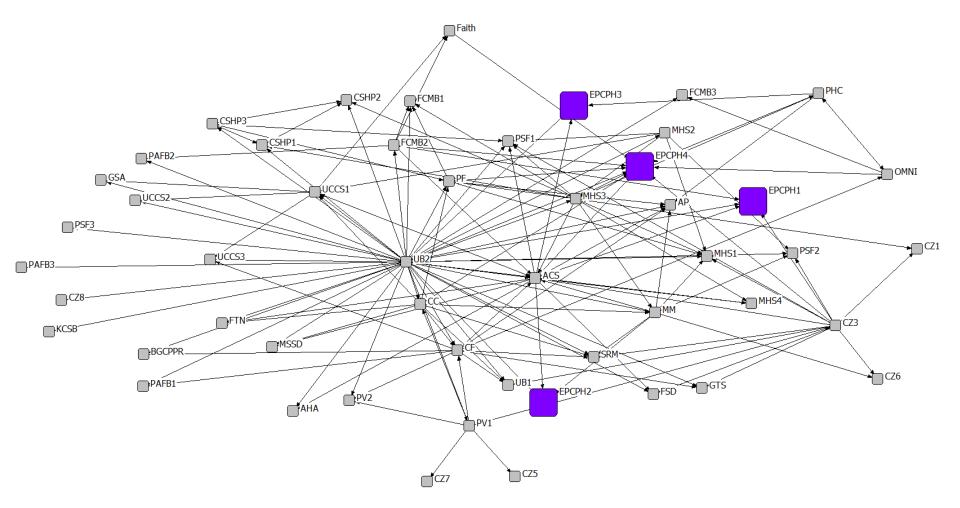
- Characterize use of local data on needs & resources
- Map prevention strategies onto best available evidence
- Characterize coalition network
 - Key players and their organization attributes
 - How information is shared
 - How resources are leveraged, shared, and coordinated
 - Role of early adopters, medium of message and leadership in information diffusion
- Characterize implementation of EB strategies

Q#	Question
1	Please select your organization/program/department from the list:
	What is your role in <u>COALTION NAME</u> ?(For example, Voluntary (non-funded) participant representing an organization, Funded participant representing an organization, Citizen member without an organizational affiliation, etc.)Please list as many roles as you play.
3	How long has your organization been a member of COALITION NAME (in months)? (example: 12)
	Please indicate what your <u>organization/program/department</u> contributes, or can potentially contribute, to COALITION NAME (choose as many as apply).
5	What is your organization's most important contribution to COALTION NAME?
6	Outcomes of COALITION NAME work include: (choose all that apply).
7	Of those outcomes you selected, please choose the most important outcome of COALITION NAME:
X	How successful has COALITION NAME been at implementing programs/policies that are evidence- based?
Ч	Which of the following contribute to COALITION NAME's success in implementing interventions/programs/policies? (Choose all that apply)
10	From the list, select <u>organizations/programs/departments</u> with which you have an established relationship (either formal or informal). In subsequent questions you will be asked about your relationships with these <u>organizations/programs/departments</u> in the context of COALITION NAME.

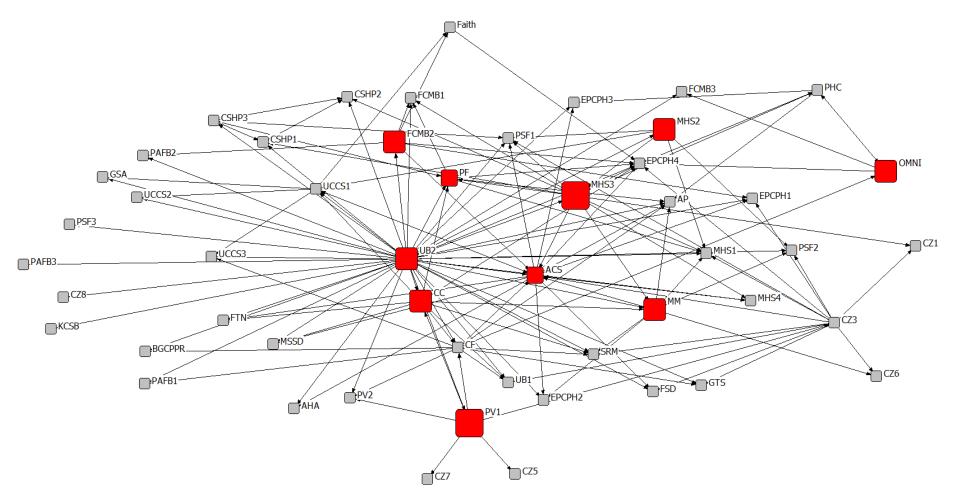
Q#	Questions
11	How frequently does your <u>organization/program/department</u> work with this <u>organization/program/department</u> on issues related to COALITION NAME's goals?
12	What kinds of activities does your relationship with this <u>organization/program/department</u> entail [note: the responses increase in level of collaboration]?
13	How valuable is this <u>organization/program/department'</u> s power and influence to achieving the overall mission of COALITION NAME? *Power/Influence: The organization/program/department holds a prominent position in the community be being powerful, having influence, success as a change agent, and showing leadership.
14	How valuable is this <u>organization/program/department</u> 's level of involvement to achieving the overall mission of <u>COALITION NAME?</u> *Level of Involvement: The organization/program/department is strongly committed and active in the partnership and gets things done.
15	How valuable is this organization/program/department/s resource contribution to achieving the overall mission of <u>COALITION NAME</u> ? *Contributing Resources: The organization/program/department brings resources to the partnership like funding, information, data, literature, evalutation or other resources.
16	How reliable is the <u>organization/program/department</u> ? *Reliable: this organization/prgoram/department is reliable in terms of following through on commitments.
17	To what extent does the <u>organization/program/departmen</u> t share a mission to implement evidence-based practices with <u>this community collaborative</u> 's mission and goals? *Mission Congruence: this organization/program/department shares a common vision of the end goal of implementing evidence-based practices.
18	How open to discussion is the <u>organization/program/department</u> ? *Open to Discussion: this organization/program/department is willing to engage in frank, open and civil discussion (especially when disagreement exists). The organization/program/department is willing to consider a variety of viewpoints and talk together (rather than at each other). You are able to communicate with this organization/program/department in an open, trusting manner.
	The Alliance CALPHO Colorado School of Public Health RMPRC CDPHE

- Coalition 1:
 - Chronic Disease Focus: Tobacco
 - Age of Coalition: 15 years
 - Aspects of EBPH used: Prioritizing issues, Program planning, Developing action plan, Partnerships
 - Barriers to EBP: Political Climate; Lack of education on EBPs

Case Studies: Coalition 1 (LPHA Role)

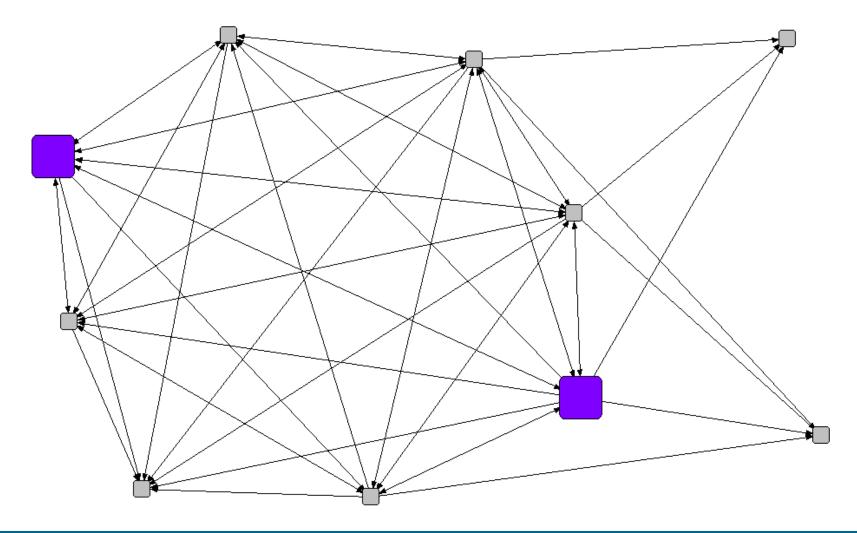


Case Studies: Coalition 1 (EBP)



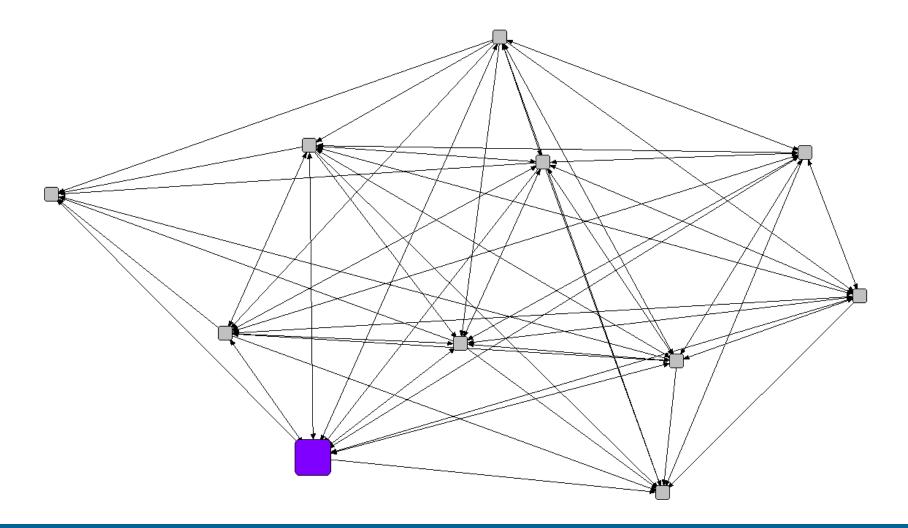
- Coalition 2:
 - Chronic Disease Focus: Healthy Eating/Active Living
 - Age of Coalition: 6 years
 - Aspects of EBPH used: Prioritizing issues, Evaluation, Developing action plan, Deciding Implementation Strategies
 - Barriers to EBP: Evolving evidence available;
 partners don't think in terms of population-based

Case Studies: Coalition 2 (LPHA role)



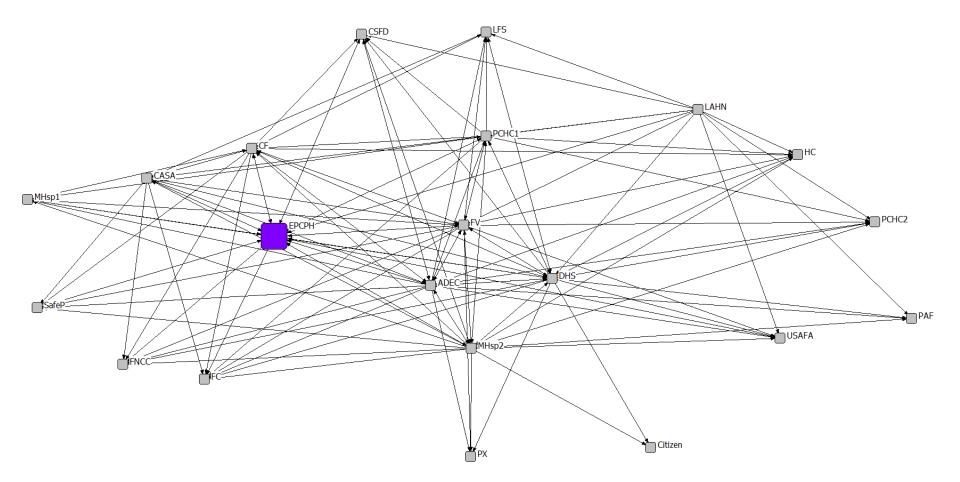
- Coalition 3:
 - Chronic Disease Focus: Healthy Eating/Active Living
 - Age of Coalition: 3 years
 - Aspects of EBPH used: Prioritizing issues, Program planning, Developing action plan, Partnerships, Deciding implementation strategies, Dissemination
 - Barriers to EBP: Funding

Case Studies: Coalition 3 (LPHA role)

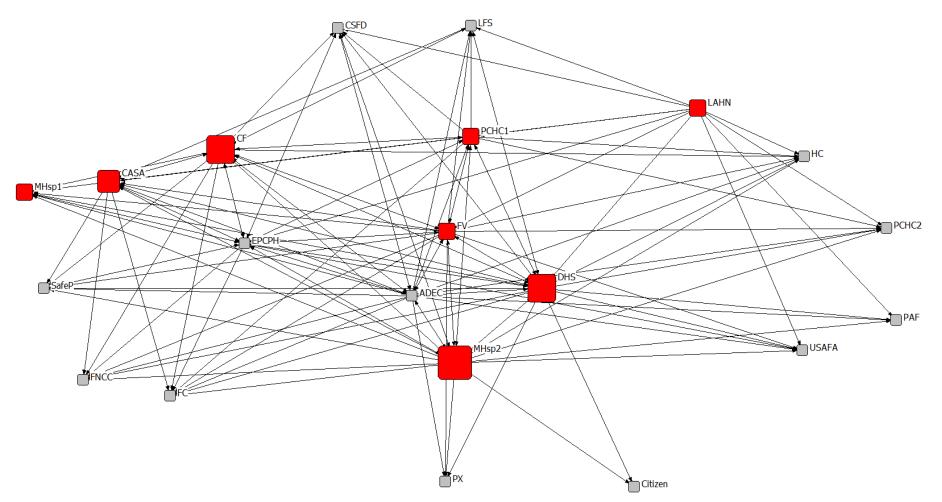


- Coalition 4:
 - Chronic Disease Focus: Infant Health
 - Age of Coalition: 4 years
 - Aspects of EBPH used: Prioritizing issues, Program planning, Developing action plan, Partnerships
 - Barriers to EBP: Funding; no data; no clear definition of EBP

Case Studies: Coalition 4 (LPHA role)

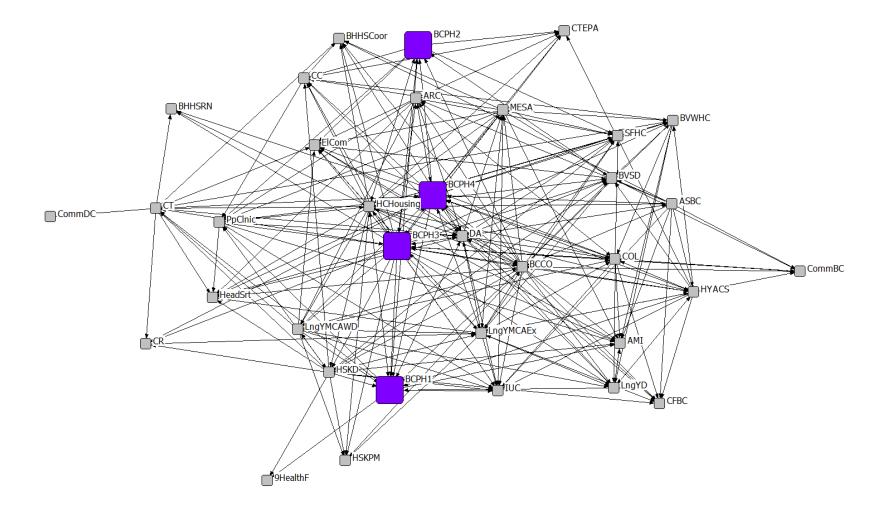


Case Studies: Coalition 4 (EBP)




- Coalition 5:
 - Chronic Disease Focus: Tobacco/Latino Health
 - Age of Coalition: 2 years
 - Aspects of EBPH used: Prioritizing issues, Program planning, Developing action plan, Partnerships, Deciding implementation strategies, Dissemination
 - Barriers to EBP: No evidence on disparate populations, no data

Case Studies: Coalition 5 (LPHA role)



Case Studies: Coalition 5 (EBP)



Case Studies: All Coalitions SNA

	Coalition 1	Coalition 2	Coalition 3	Coalition 4	Coalition 5
Total Orgs	54	10	11	22	36
Total <u>Resp</u> Orgs (Resp Rate)	33%	70%	82%	60%	64%
Breadth	.16 (low)	.5 (high)	.45 (high)	.32 (moderate)	.22 (moderate)
Density	9.80% (low)	77.80% (high)	94.5% (high)	44.6% (moderate)	35.6% (moderate)
Collaborative Trust Score	40% (low)	79% (high)	89% (high)	80% (high)	65%(moderate)
Centralization	9.9% (low)	7.1% (low)	14.6% (moderate)	21.2% (high)	11.5% (moderate)
EBP Resource Score	.33 (low)			.52 (moderate)	.62 (high)
Most Contributed Resources	 Community Connections/ Networking Awareness of community needs/issues Volunteers 	 Info/Feedback Expertise other than in health; Community Connections/ Networking Advocacy; In-Kind Resources 	 In-Kind Resources Volunteers; Info/Feedback; Community Connections/ Networking Expertise other than in health; Advocacy 	 Health Expertise Interventions/Prog rams based in evidence Funding 	 Interventions/Prog rams based in evidence Health Expertise Data Resources; Evidence/ Research/ Literature
Least Contributed Resources	 Funding Info/Feedback Interventions/ Programs based in evidence; Paid Staff 	 Funding Volunteers IT/web Resources; Decision Making; Paid Staff 	 IT/web Resources Decision Making Funding 	 Evaluation Paid Staff Facilitation/ Leadership 	 Evaluation Facilitation/ Leadership Paid Staff

Colorado PH PBRN Contacts

- Julie Marshall, Principle Investigator
- julie.marshall@ucdenver.edu
- Lisa VanRaemdonck, Project Director
- lisa@calpho.org
- Sarah Lampe, Project Coordinator
- <u>sarah@calpho.org</u>